

BEGINNER 10S

June 3 – June 7 2019

NATHAN BLAYLOCK

nathanblaylock.com






COURSE WEBSITE

ios.nathanblaylock.com




HISTORY OF THE CELL PHONE



MARTIN COOPER - 1973





https://www.thevintagenews.com/2017/02/25/priority-martin-cooper-invented-mobile-phone-1973-says-inspired-captain-kirks-gold-flip-top-communicator-star-trek-2/

Evolution of the Mobile Phone



Motorola 8900X-2 2146



Nokia 3210



Nokia



6210



Ericsson Alcatel Samsung T39 **OT511**









E250



Apple



BlackBerry Samsung iPhone Curve 8900 Galaxy S2



Samsung Sony Xperia Z Ultra Galaxy S4

THE IPHONE

STEVE JOBS - 2007





http://www.t3.com/features/a-brief-history-of-the-iphone





LATEST iPHONES

- ➤ Face Recognition
- Wireless charging
- ➤ Different Gestures

THE iPAD

STEVE JOBS - 2010





https://www.wired.com/2013/11/one-ipad-to-rule-them-all-all-those-who-dream-big-are-not-lost/

12

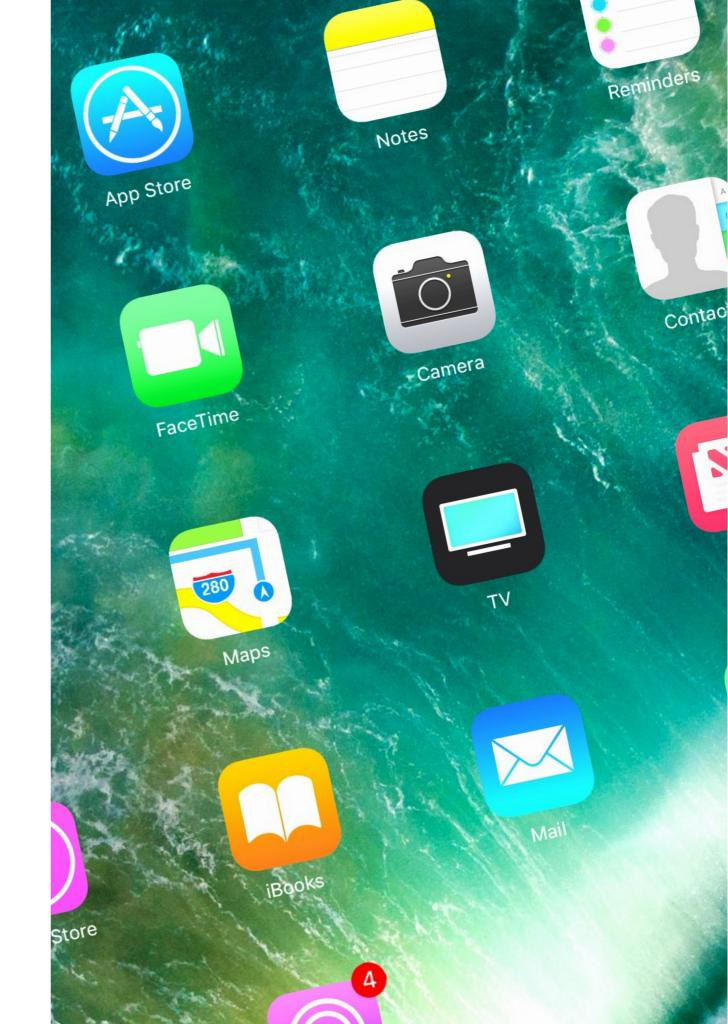
i0S 12

QUICK iOS TOUR

WHAT WE WILL LOOK AT

- ▶ Communication Apps
- Utilities
- Productivity Apps
- ▶ Entertainment
- ▶ Integration
- Class Choice

We will go over these apps in more detail during this week and dive in really deep during intermediate iOS.



COMMUNICATION APPS



- Phone
- Messages
- FaceTime
- Contacts



UTILITIES



- Settings
- App Store
- iTunes Store
- Find iPhone









PRODUCTIVITY APPS



- Notes
- Reminders
- Clock
- Maps
- Pages
- Numbers
- Keynote
- Safari
- Calendar



ENTERTAINMENT APPS



- Music
- Photos
- Camera
- TV
- News
- iBooks
- Podcasts



YOU NEED TO KNOW THESE...

ESSENTIAL GESTURES (WITH HOME BUTTON)



- All phones 5-8
- Gestures
 - i.Opening apps
 - ii.Switching between apps
 - iii.Exiting apps
 - iv.Closing apps
- Home Screen
 - v.Rearranging apps
 - vi.Create Folders
 - vii.Deleting apps

- Widgets
- Search
- Control Panel
- Siri
- Turning off/on your phone

ESSENTIAL GESTURES (WITHOUT HOME BUTTON)



- All phones X*
- Sorry guys, I don't have one of these, but here is a video demonstration on how to use the gestures:
- https://youtu.be/TUuK_Gzfn-c



NATHAN'S STEPS TO TROUBLESHOOTING



- ➤ Define what outcome you expect the app to do.
- > Restart the app.
- ➤ Look up the solution on Google
- ➤ Check the settings.
- ➤ Restart (Turn off/on) the device
- ➤ Be patient if it doesn't work right away. Sometimes it fixes itself after a while, or after the app gets an update.
- ➤ Contact Apple, the cellphone service company, app developer, or somewhere that really knows what they are doing.

 Unfortunately sometimes they don't even know.

TIPS



- Learn new things that will help you use your phone
- Keep up on the latest OS features
- You will find that they are super simple things that you can do do make you love your phone even more.





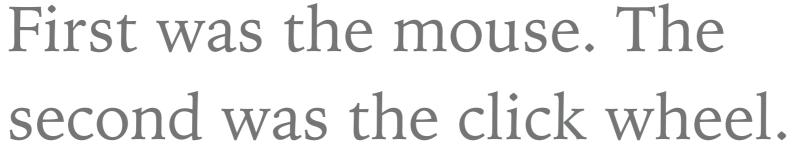
iPHONE/iPAD USER GUIDE FOR iOS 12

https://support.apple.com/manuals

ÉiPhoneUser Guide



iOS 12.3



And now, we're going to bring multi-touch to the market. And each of these revolutionary interfaces has made possible a revolutionary product - the Mac, the iPod and now the iPhone.

-Steve Jobs, 2007



