

UTILITIES

June 13, 2018

UPDATES?





É iPhone User Guide

iPHONE/iPAD USER GUIDE FOR iOS 11.4

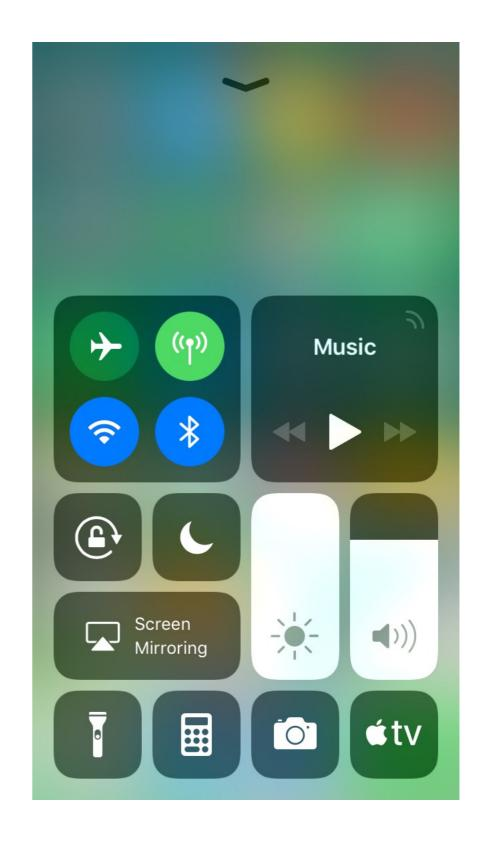
https://support.apple.com/ manuals



iOS 11.4

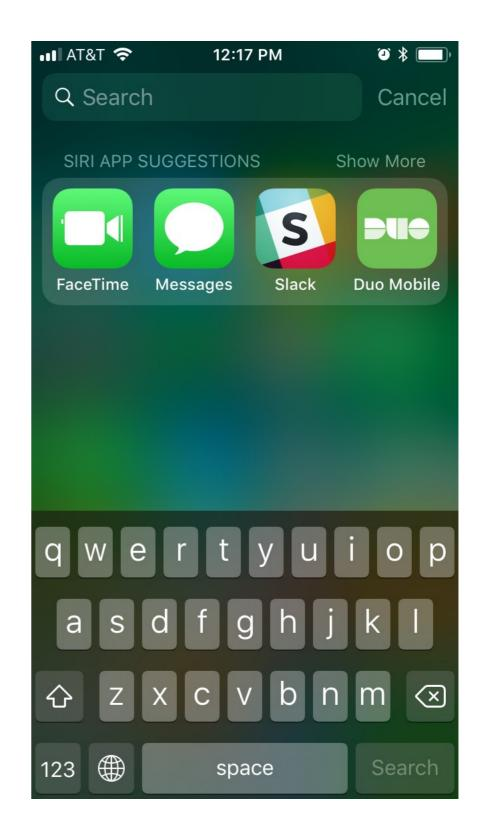
CONTROL PANEL

- Access the Control Panel by swiping <u>UP</u> directly from the edge of the bottom of the screen.
- Quick Settings that you may find helpful
 - i. Wifi, Cellular, Bluetooth
 - ii. Airplane Mode
 - iii. Do Not Disturb
 - iv. Flashlight
 - v. Calculator
 - vi. Camera



SEARCH BAR

- Swipe DOWN from the home screen
- Quickly search for and open apps
- ▶ Find information on top rated websites
- ▶ Do Basic Math functions
- Quickly make a phone call or send a text to one of your contacts





SETTINGS

SETTINGS



- Section 1 Personal Information
 - Change Picture
 - Info
 - Passwords
 - Payment & Shipping
 - iCloud Information
 - Family Sharing
 - Other Devices

- Section 2 Incoming Connections
 - i. Airplane Mode
 - ii. Wi-Fi
 - iii. Bluetooth
 - iv. Celular
 - v. Personal Hotspot
- Section 3 Notifications
 - i. Notifications
 - ii. Control Center
 - iii. Do Not Disturb

SETTINGS (CONTINUE) - APP SECTION



- Section 4 iPhone Settings
 - i. General
 - ii. Display & Brightness
 - iii. Wallpaper
 - iv. Sounds
 - v. Siri & Search
 - vi. Touch ID & Passcode
 - vii. Emergency SOS
 - viii. Battery
 - ix. Privacy

- Section 5 App Store
- Section 6 AppleProductivity Apps
- Section 7 AppleEntertainment Apps
- Section 8 Social Media
- Section 9 Downloaded
 Apps from 3rd party
 developers



IMPORTANT ICONS TO KNOW



GET

Get- Free to download App

\$2.99

\$x.xx- Price of App

OPEN

Open- This app is already downloaded.



 Cloud- This has been purchased previously (Free or Paid) so you will not be asked to pay again.

UPDATE

 Update- This app is on your device, but a newer (supposedly better) version is ready to replace it.

TODAY



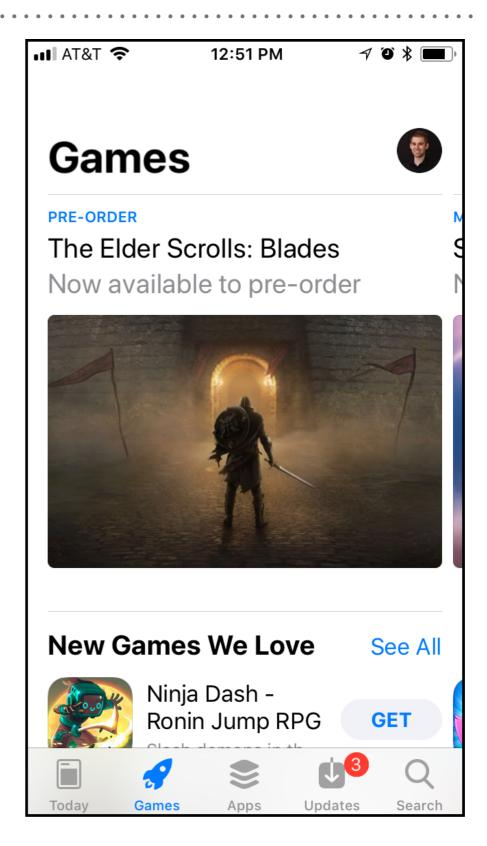
- These are apps that are relatively new, and a lot of iPhone users are downloading these.
- Apple features these apps because they look like something people want to see.



GAMES



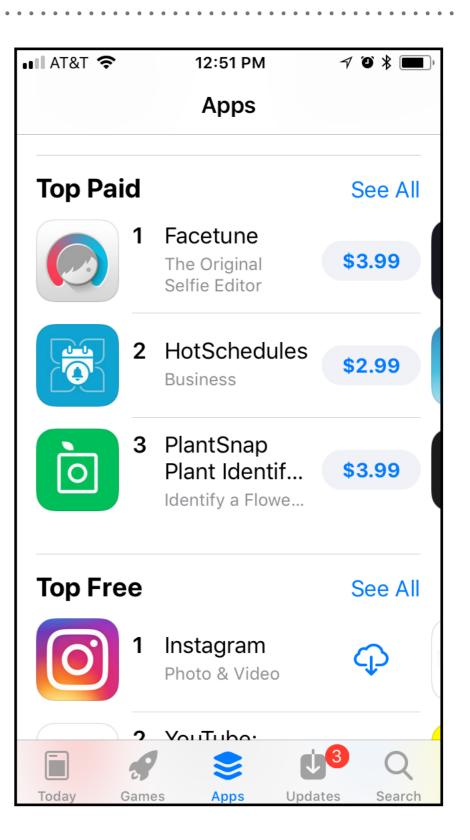
- Games are some of the biggest categories in Apps, so they get their own section.
- A lot of these are free, but packed with Ads
- Who plays words with friends?



APPS




- This is a good place to come and browse different apps.
- These apps are sorted into different categories for quick browsing.



UPDATES




- Apps made by non-Apple developers continually make updates to your apps.
- Some improvements include better security, faster speed, and less battery usage.
- I suggest updating apps frequently.



SEARCH



- Search is the easiest way to find an app that you want.
 A lot of times you already know what you want.
- Searching for a category will help you find what you are looking for as well.






TIPS OVERVIEW



Although this is not as detailed as the iPhone/iPad User Guide that you can download in iBooks, Tips has some quick everyday items that you can learn from.





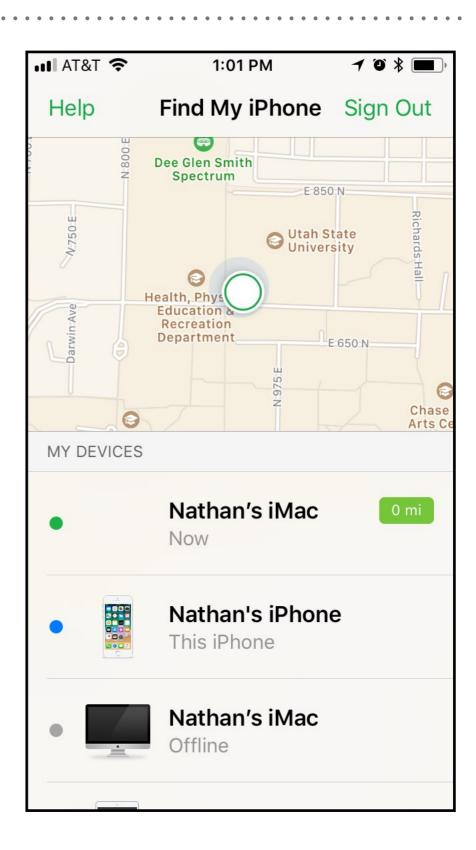
FIND iPHONE

https://www.imore.com/find-my-iphone

FOUND DEVICES



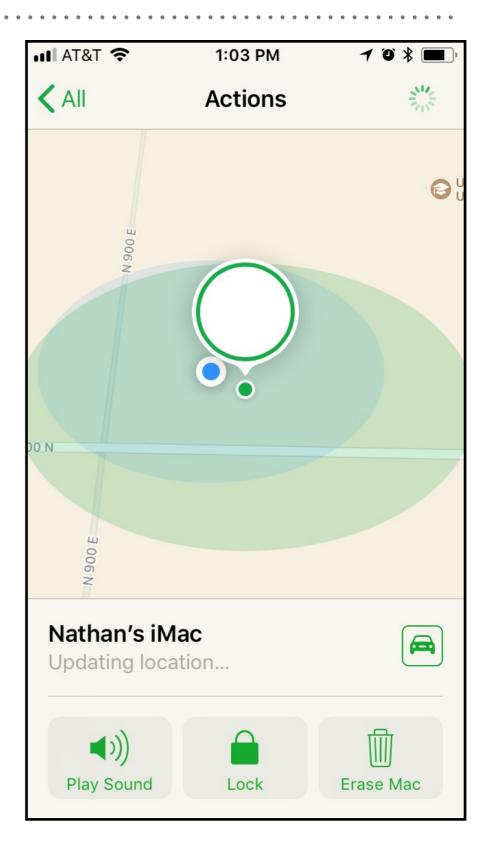
- You will need to log in with your Apple ID and password to view your devices.
- You can do this from any iPhone, iPad, or internet browser (icloud.com)
- For additional help tap "Help" on the top right corner.



ACTIONS PAGE




- Select which device you want to find, and you will get these three options down on the bottom. You can:
 - i. Play a loud sond
 - ii. Put the device in LostMode
 - iii. Erase the device



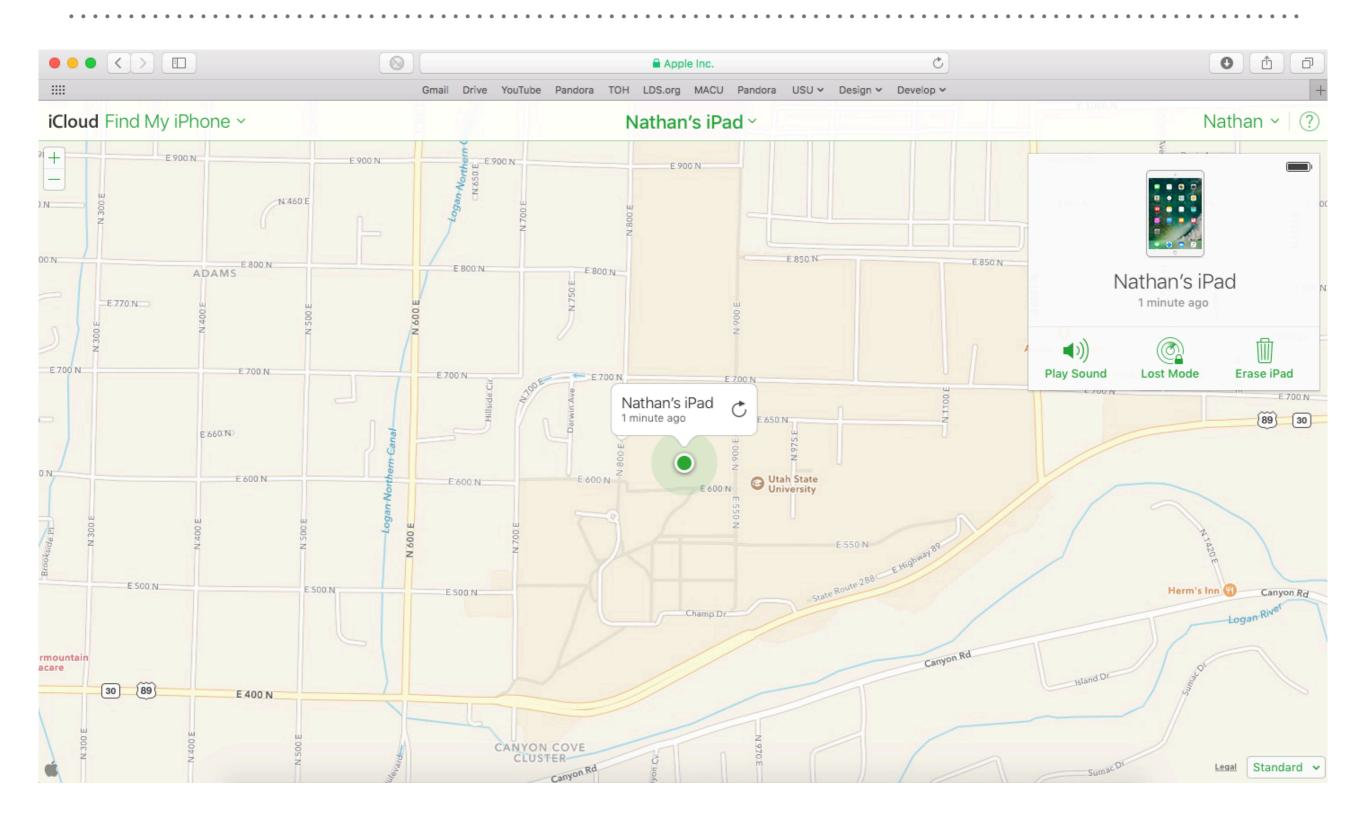
ICLOUD.COM





SAME SCREEN AS ON AN IOS DEVICE





PRACTICE!

WHATEVER YOU WANT



66

I'm as proud of many of the things we haven't done as the things we have done.
Innovation is saying no to a thousand things.

-Steve Jobs